

Registry Activities Overview

Figure 5: Business Activity Totals Jan-Sept 2020/2021									
Activity	2020	2021	# Diff	% diff 2020/2021					
First Registration	494	602	108	21.9					
Annual Fee 2021	3281	4640	1359	41.4					
Annual Fee Previous years	524	2532	2008	383.2					
Closure	123	194	71	57.7					
Inactivation	38	89	51	134.2					
Excerpts	4466	6138	1672	37.4					



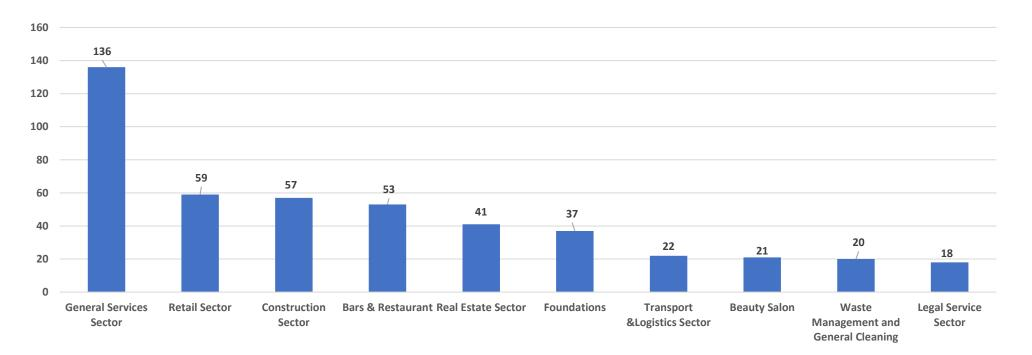
NEW BUSINESSES TYPE

Figure 2: New Businesses By Type										
	Jan	Feb	Mar	Apr	May	Jun	Jul	Aug	Sep	Total
Associations	2	1	2	2	7	3	3	3	2	25
Branch	0	0	4	1	0		3			8
Foundations	8	3	6	12	1	9	2	6	7	54
Limited Liability Companies	8	10	6	7	6	9	7	8	9	70
Private Limited Liability	28	25	20	26	20	21	32	20	26	218
Sole Proprietors	28	28	36	27	16	30	17	21	16	219
Offshore	0	0	1	1		2		1	3	8
CVs	0	0	0							0
Fotal	74	67	75	76	50	74	64	59	63	602



New Businesses per Sector

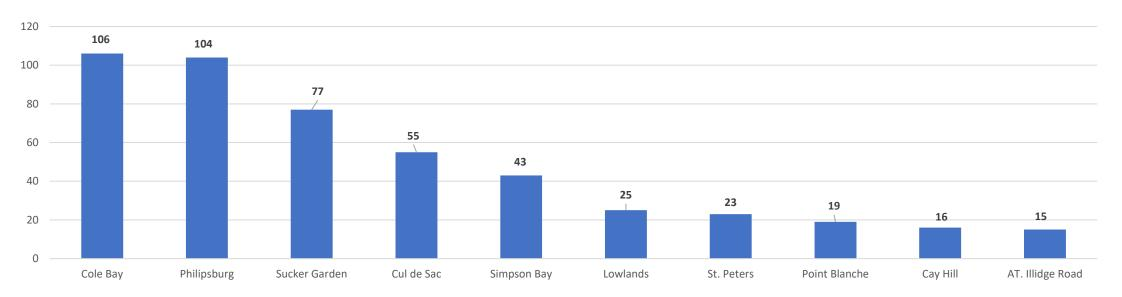
Businesses by Sector Jan- Sept 2021





NEW BUSINESS PER DISTRICT

Businesses by Location Jan- Sept 2021





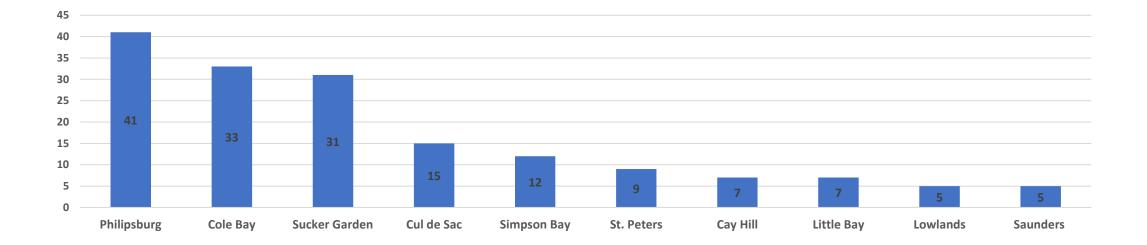
CLOSED BUSINESSES BY TYPE

	Jan	Feb	Mar	Apr	May	Jun	Jul	Aug	Sep	TOTAL
Associations				2	1				1	4
Branch				1			1			2
Foundations		2	1			2	1	3	2	11
Limited Liability Companies		10	5	3	5	4	9	7	8	51
Private Limited Liability	11	2	12		2		1	2	1	31
Sole Proprietors	10	18	7	9	4	8	9	18	12	95
CVs										0
Total	21	32	25	15	12	14	21	30	24	194



CLOSURE PER DISTRICT

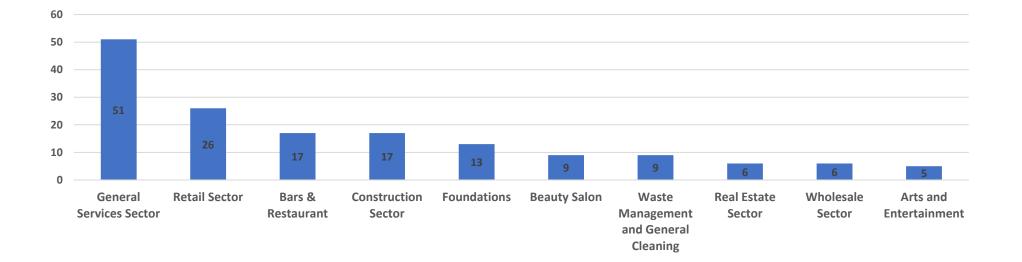
Closed Businesses by District Jan- Sept 2021





CLOSURE PER SECTOR

Closed Businesses by Sector Jan- Sept 2021



REGISTRY DATA SET



	Overview Monthly Overview									
2021	JAN	FEB	MAR	APR	MAY	JUNE	JULY	AUG	SEP	Total
First Registration	74	67	75	76	50	74	64	59	63	602
Annual Fee 2021	1114	904	663	422	316	406	294	294	227	4640
Annual Fee Previous years	311	393	317	196	246	356	215	259	239	2532
Closure	21	32	25	15	12	14	21	30	24	194
Inactivation	13	17	15	10	12	12	10	0	0	89
Declaration	26	67	44	43	48	59	35	39	44	405
Excerpts	1001	937	954	515	538	576	505	597	515	6138
Total	2560	2417	2093	1277	1222	1497	1144	1278	1112	14600